# Organizational and State Change within the Priorities of Implementation SDGs

Prepared by Palestinian Central Bureau of Statistics (PCBS)

# At the beginning







### **Palestine and SDGs**

### **Modernization DGs indicators Matrix-PCBS initial mapping**

| Indicators  | Avail<br>abilit<br>y | Data<br>Source | Respo<br>nsible<br>statist<br>ical<br>depart<br>ment | Directorat<br>e    | ldentifie<br>d<br>stakehol<br>ders | Internati<br>onal<br>Foundati<br>on for<br>the<br>relevant<br>Indicator | measuri<br>ng unit | Method<br>ology   | Required<br>data   | Disaggregati<br>on  | Periodici<br>ty | Def<br>init<br>ion   | The up<br>to date<br>data   | Last year | Notes  |
|---|----------------------|----------------|--|--------------------|------------------------------------|---|--------------------|---|--|---|-----------------|--|---|-----------|--|
| 6.1.1 Proportion of population using safely managed drinking water services | 1                    | 3              | Enviro<br>nment<br>Statisti<br>cs                    | Area<br>statistics | Palestinian<br>Water<br>Authority  | ESCWA<br>UNICEF<br>Eurosta<br>UNSD                                      | percenta<br>ge     | Dividing connecte d HH with drinking water on the total HH multiplie d by 100 | Total<br>number<br>of HH and<br># of<br>connecte<br>d HH to<br>drinking<br>water | Palestine,<br>west Bank<br>and Gaza,<br>type of<br>locality | 2 years         | Me asu re the ext ent of acc ess the HH wit h bas ic ser vic eof dri nki ng wat er | http://w<br>ww.pcbs<br>.gov.ps/<br>Downloa<br>ds/book<br>2138.pdf | 2015      | Safe water include from public network and HH well |

Availability: 1= Available , 2= Not available, 3= Not applicable

Data Source: 1= Administrative records, 2= surveys & censuses, 3= Surveys & censuses and Administrative records

# SDG's Feasibility Assessment - Paris21

**Example of Goal 4 in Palestine: Education, 10indicators** 

| Goals               | Targets  | Indicators   |
|---------------------|--|--|
| 4 QUALITY EDUCATION | 4.1<br>4.2<br>4.3<br>4.5<br>4.6<br>4.7<br>4.A<br>4.B | 4.1.1<br>4.2.1<br>4.2.2<br>4.3.1<br>4.5.1<br>4.6.1<br>4.7.1<br>4.a.1<br>4.b.1<br>4.c.1 |

Proportion of youth and adults with information and communications technology (ICT) skills, by type of skill

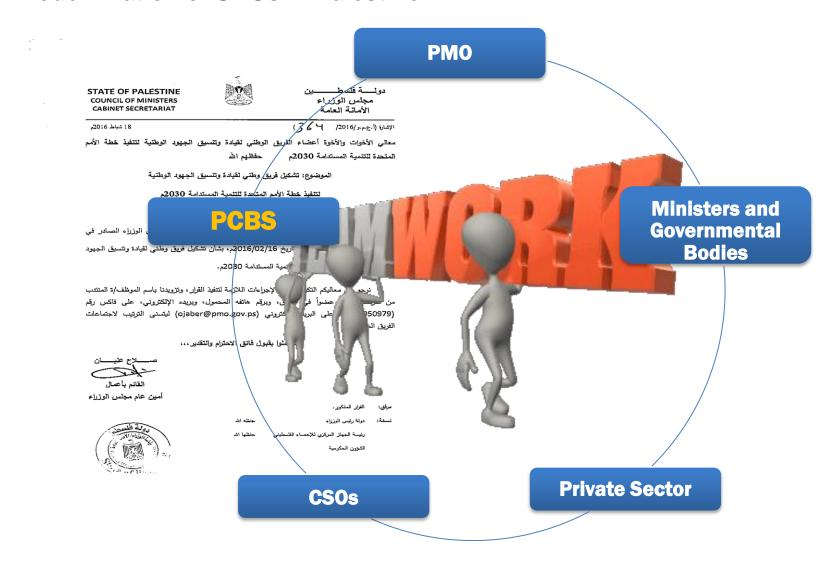
<sup>\*</sup>Indicator 4.4.1 classified as IT and not education:

# **Education, 10 indicators- Feasibility Assessment**

| Home for concernant   | Score |   |   |       |  |  |
|---|-------|---|---|-------|--|--|
| Items for assessment  | 1     | 2 | 3 | N/APL |  |  |
| Responsible agency  | 5     | 5 |   |       |  |  |
| Source agencies   | 5     | 5 |   |       |  |  |
| Institutional arrangements                                      | 3     | 2 | 5 |       |  |  |
| Metadata  | 1     | 4 | 5 |       |  |  |
| Available data sources  | 3     | 6 | 1 |       |  |  |
| Required disaggregation: by sex                                 | 2     | 4 |   | 4     |  |  |
| Required disaggregation: by age                                 |       |   |   | 10    |  |  |
| Required disaggregation: by employment status                   |       |   |   | 10    |  |  |
| Required disaggregation: by geographical location (urban/rural) |       | 1 |   | 9     |  |  |
| Additional resource requirements                                | 3     | 1 | 5 | 1     |  |  |
| Dependency on external assistance                               | 1     | 3 | 5 | 1     |  |  |
| Feasibility   | 3     | 4 | 3 |       |  |  |

# **SDGs from Policy to Action...**

### **Modernization of SDGs in Palestine**



# **SDGs from Policy to Action...**

### **PCBS** and Monitoring of SDGs indicators



- 5 الإشراف ومتابعة سير العمل على تنفيذ خطة التنمية المستدامة، واحداد التقارير، وتقديم التوجيهات بهذا
- يتولى الفريق الوطني تشكيل فرق عمل متخصصة كحلقة وصل مع جهات اتخاذ القرار على المستوى

#### المادة الثالثة

الطلب من الدوائر الحكومية الاسترشاد بخطة الأمم المتحدة للنتمية المستدامة 2030م في عملية تطوير الاستراتيجيات والخطط والموازنة العامة.

#### المادة الرابعة

يتونى الجهاز المركزي للإحصاء الفلسطيني قيادة وبتسيق جهود توطين مؤشرات التنمية المستدامة ومراقبة وتوفير بياتاتها بالتعاون مع كافة المؤسسات الشريكة.

#### المادة الخامسة

على الجهات المختصة تنفيذ أحكام هذا القرار كل فيما يخصه، ويُعمل به من تاريخ صدوره.

صدر في مدينة رام الله بتاريخ 2016/02/16م.





عامع لقوار سجلس الوشاء رقم ( ٩ /١٦/٩٥ /م د ار ٢٠) لعام 2016م.

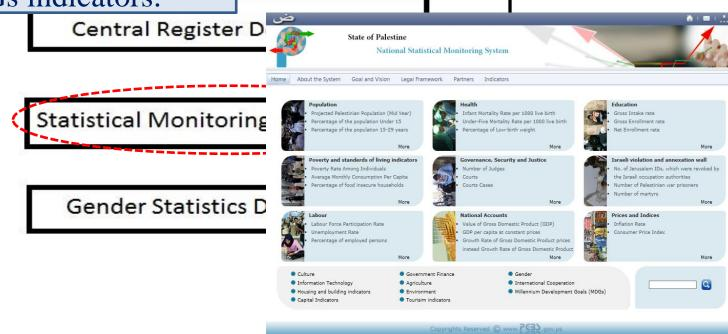
**Ministers and Governmental Bodies** CS0s

**Technical Committees** 

# Institutional Change of National Statistical Systems -"Structuring"

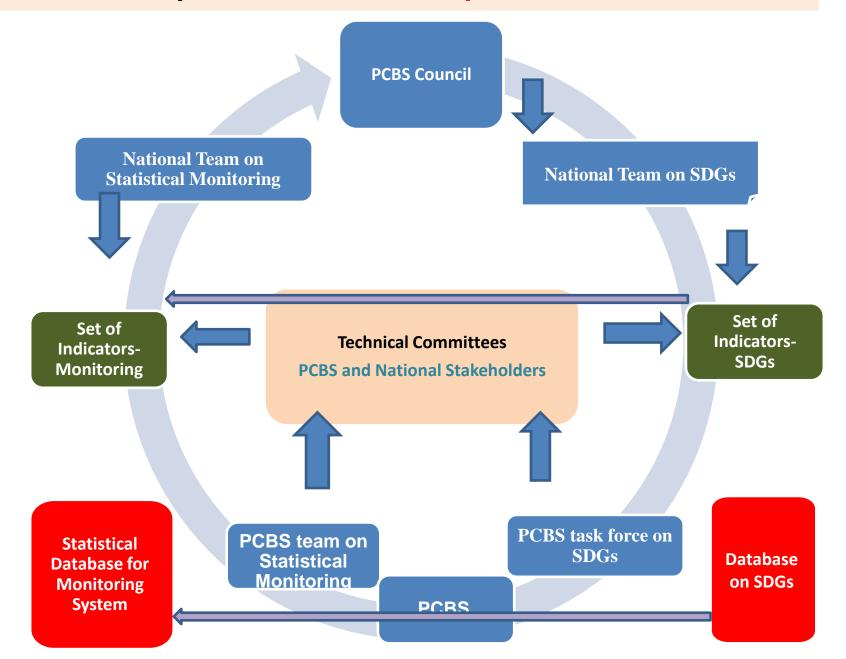


•GSBPM for all PCBS statistical activities including the administrative data as main sources of SDGs indicators.

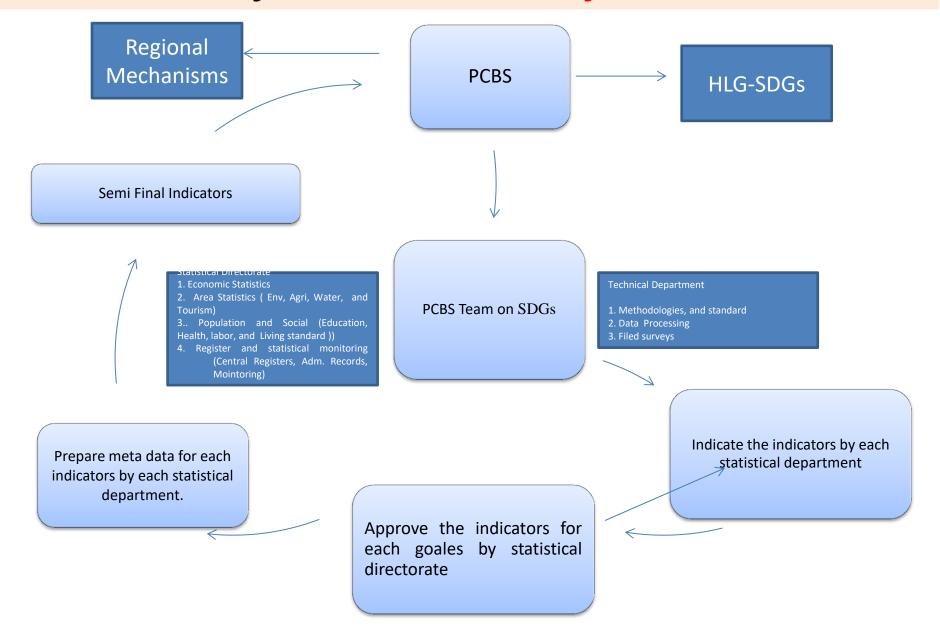


ord Department

# SDGs from Policy to Action...Nationally...Statistical Side



# SDGs from Policy to Action...Nationally...Statistical Side

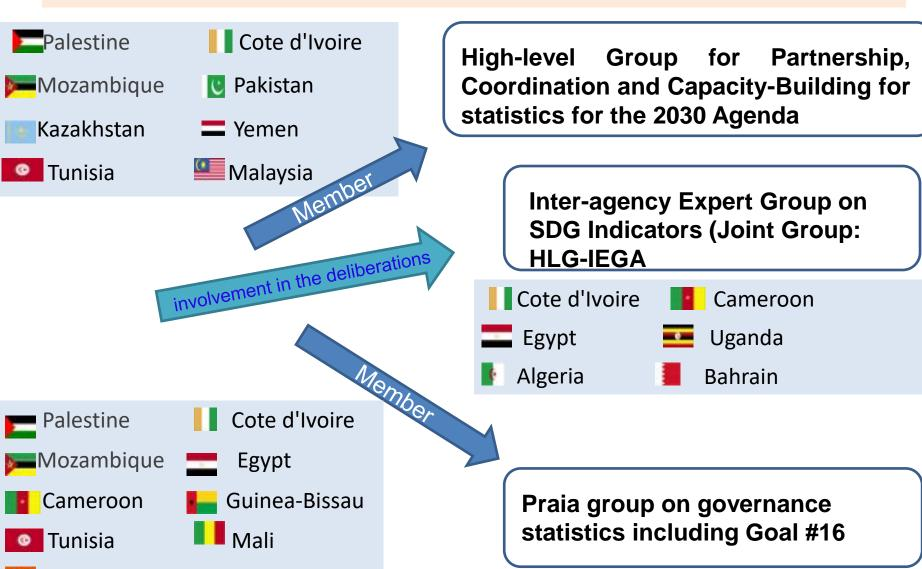


# SDGs from Policy to Action... Regionally



# SDGs from Policy to Action... Internationally

Niger



## SDGs from Policy to Action... Challenges

- Limited resources
- Capacity constraints
- Duplication/overlap of tools and mechanisms
- Insufficient coordination (inter-national level).
- The need to build a clear action plan (regionally and nationally)
- Overlapping on SDGs activities between the main players
- Methodological constraints:
  - Wide range of indicators and details of disaggregation levels
  - Wide range of indicators that depend on administrative data

