







### Sustainable Development Goals,

### A Chance to Empower Turkey's Statistical System

**Esengül TANRIKULU** 

**05 November 2016** 



### **Content**

- Current Situation on SDGs at November 2016
- What is needed from country perspective?
- What we have done
- Further steps
- How will the national statistical data production be improved?



# SUSTAINABLE GALS






















GENDER EQUALITY

5

















### **Current Situation**

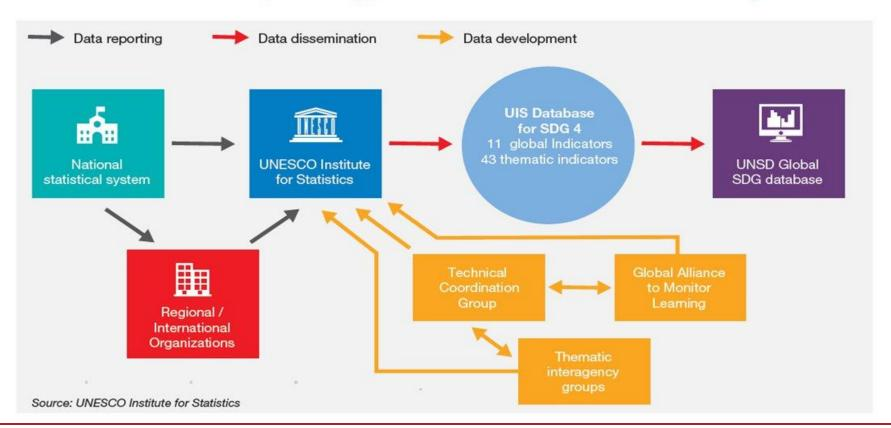
- 17 goal 169 target & 241 indicator (88 on Tier III)
- Each indicator not relevant for every country
- Interagency & Expert Group on SDGs (IAEG SDGs secretariat is UNSD) is in charge of work on indicator list. Works on ;
  - ✓ Formulating metadata of indicators,
  - ✓ Data transfer channel (SDMX) and
  - ✓ Geospatial data (as other potential data sources)
  - ✓ Financing statistical capacity building with HLG



### **Current Situation**

Example: a flowchart for SDG4 (Education) by UNESCO

### Flows of data reporting, dissemination and development



**Economic & Social Indicators Department** 

Indicators Group **8.11.2016 5 / 20** 



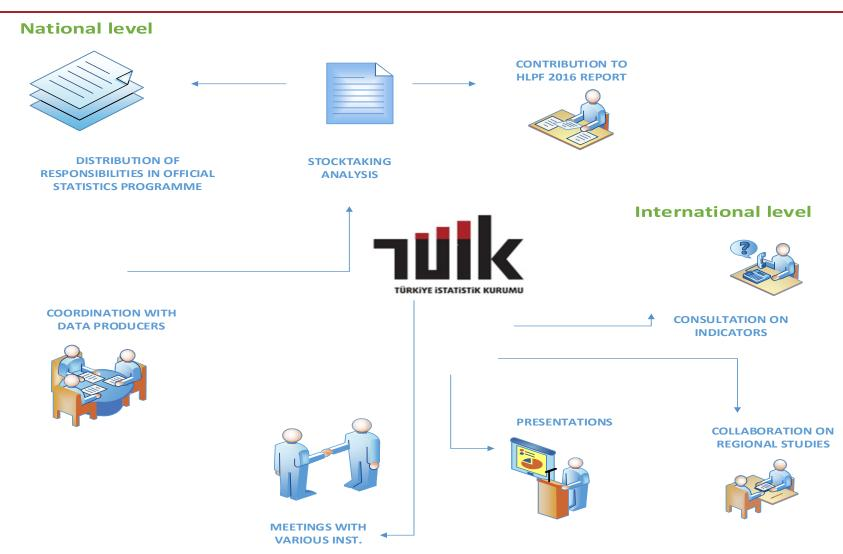
### **Current Situation**

- Data compilation will be too complex
- Even sources for indicators under same goal, target & prepared by same responsible institutions vary, (at least 32 UN Agency, UN Programme & Funds, other international bodies involved)
- Data compiled can differ from nationally published data (due to harmonization reasons - unknown to NSOs)
- Thus national confirmation for each indicator will probably be necessary?
- But still problems risen from 88 Tier III indicators wait to be solved



# What is needed from country perpective

- Long story short: national ownership (2030 Agenda par: 74-a)
- Making relevant SDGs for own country, nationally owned perspective.
- UN perspective also covers only globally compiled data with all complexities. Not interested in what country profiles say or monitoring perspectives
- National & regional priorities will most likely create need for additional indicators (e.g. Eurostat already included regional indicators from Euro 2020 strategy)





What we have done: 2 level coordination

#### On international level:

- Discussions & consulted on the formulation of indicators: UNSD, UNFPA, etc.
- Participation on regional work groups,
  - ✓ Steering Group on Roadmap for SDGs.
  - ✓ Task Force for Adjusting CES Framework according to SDGs
  - ✓ UNECE Pilot Study



#### On national level:

Stocktaking study has beeen realized

#### **Available indicators**

- Producers
- Data sources
- Disaggregation

#### Non-available indicators

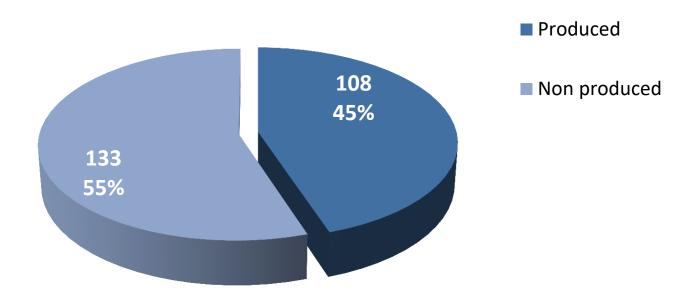
- Potential producer
- Possibility to produce in the short run
- Already started
- Proxy indicator
- Evaluations & recommendations of producing unit



#### On national level:

First results of inventory work obtained;

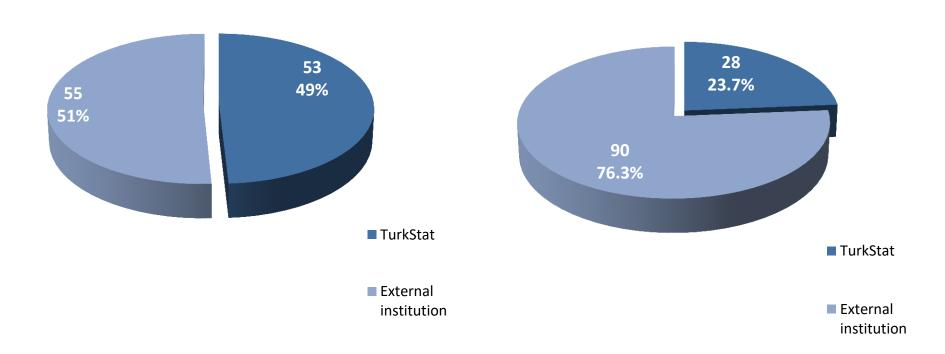
#### **Produced – Non Produced Distribution**





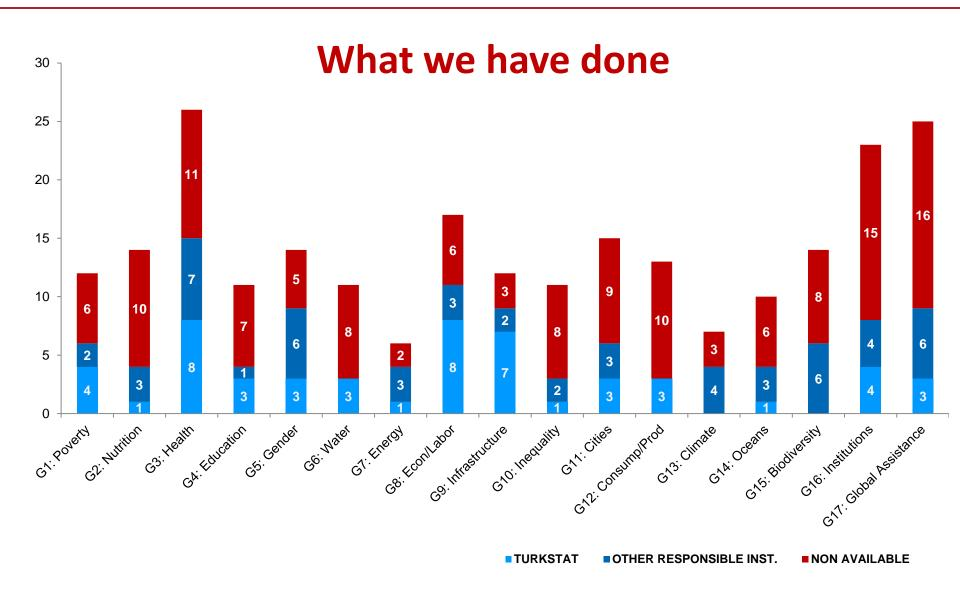


#### Potential producer status for non-produced



8.11.2016 12 / 20







#### On national level:

- Coordination role on national level, started with consulting other data producers
- Contributed to HLPF 2016 Report
- Possibly will work further actively with MoD



#### **Official Statistics Programme (OSP)**

- On the way to distribute institutional responsibilities for each indicator on legal basis (3<sup>rd</sup> Official Statistics Programme 2017-2021, to be decreed by council of ministers)
  - ➤ Presented in OSP Thematic Working Groups
  - > Informed in Statistical Council



# **Further Steps**

#### **National Development Plan;**

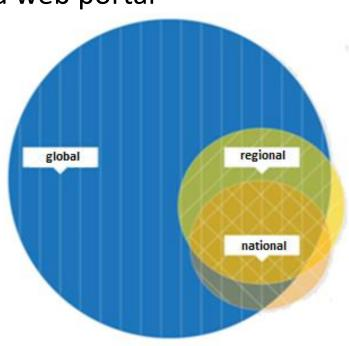
- 11th National Development Plan 2019-2023
- National Sustainable Development Commission (NSDC)
- Other stakeholders should update their institutional strategic plans to improve data collection



# **Further steps**

- Concluding the national inventory of SDGs indicators list
- Compiling available indicators
- Effectively disseminate them through a web portal

- Improve global list where necessary
- due to Turkey's priorities
- Also consider additional indicators
- of regional coverage





# **Opportunity to improve NSS**

#### Successfully having:

- Legal foundation (OSP 2017-2021),
- Effective distribution of responsibilities,
- National ownership represented in political ownership and covers all other data producers,

#### Will result in

- ✓ Improving administrative records,
- ✓ And exploring of new potential data sources (Big data etc.)...



# **Opportunity to improve NSS**

- Platform to share best country experiences on SDGs,
- Improve data transmission mechanisms,
- Opportunity to improve data dissemination formats (interactive structures, infographics, dashboards etc.)



# Thank you

