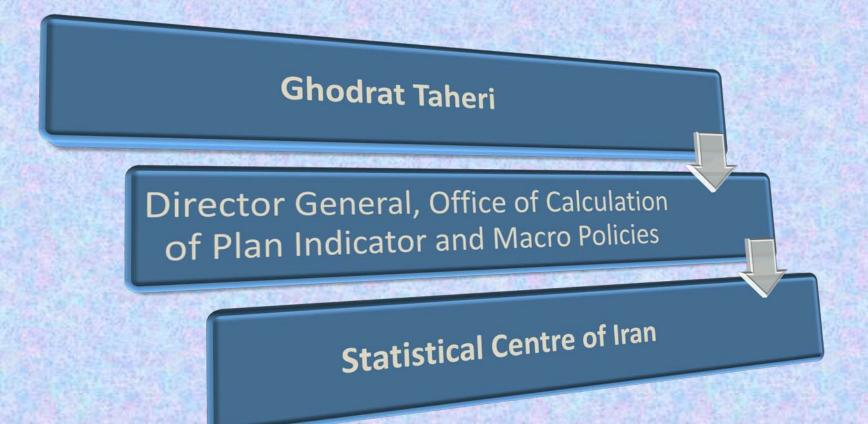


National Population and Housing Census in Iran - 2011



History of Population Census in Iran

Qajar Dynasty

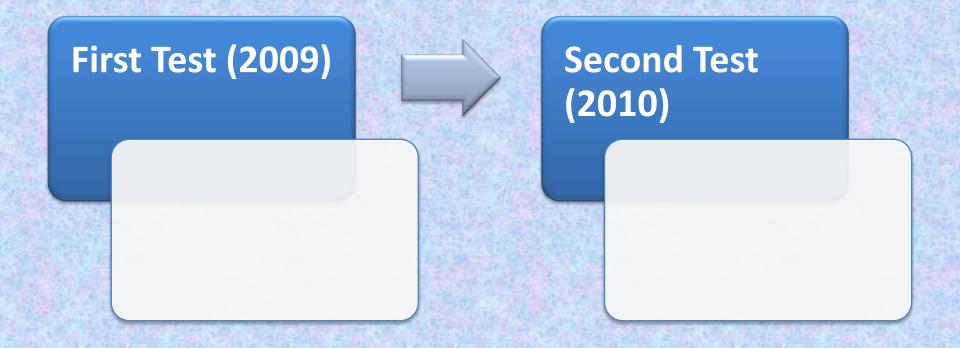
Civil Registration Department 1918

Ministry of the Interior 1924

First Population Census 1956

SCI: 1966-1976-1986-1996-2006-2011

Pilot Tests of 2011 Population Census



Characteristics

Supervision by PDA
Polling

Advertisements

Web-based questionnaire

ICR System

Guidebooks

Map Update

2011 Population Census

Fundamental
Statistics at
smallest
geographical
levels

Frames for sampling surveys

Results of policies

Goal

Preliminary Result

Population: 74961702

Males Ratio: 51%

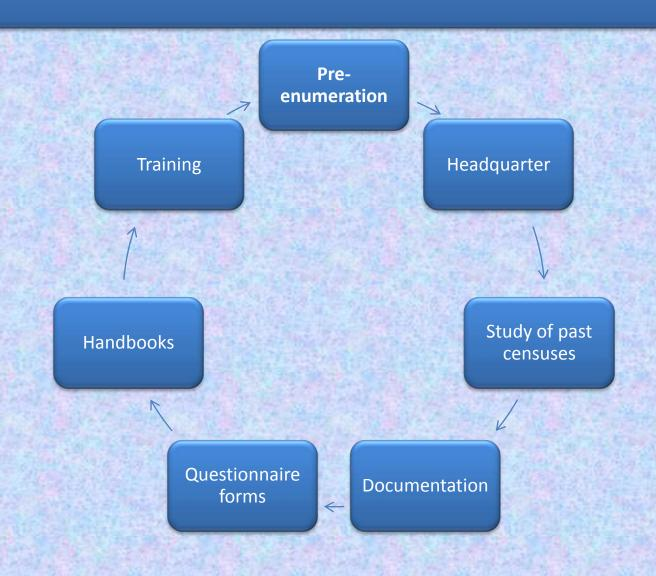
Females Ratio: 49%

Annual Population Growth: 1.3%

Births in 1389 (March 21, 2010- March 20, 2011):1300000

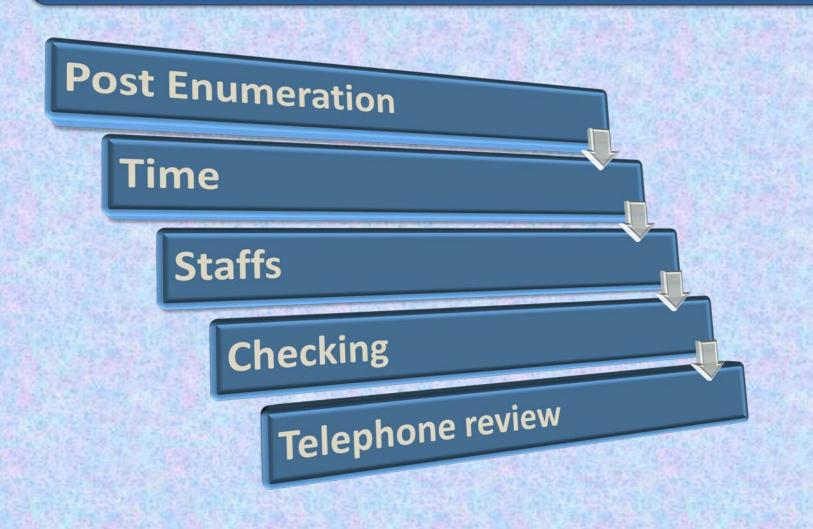
Domestic Migration Rate:12000000

Main Activities





Main Activities



Coding

M49

Classification of sub provinces and cities

SCED-97

ISIC 4

ISCO-88

Coded Information

City and sub province

Name of country

Level and degree of education

Activity status

Job

Publication of Results

Iran Statistical Yearbook

Latest cultural and socio-economical information

Sources: Results of censuses and sample surveys, administrative data, surveys carried out by other organizations

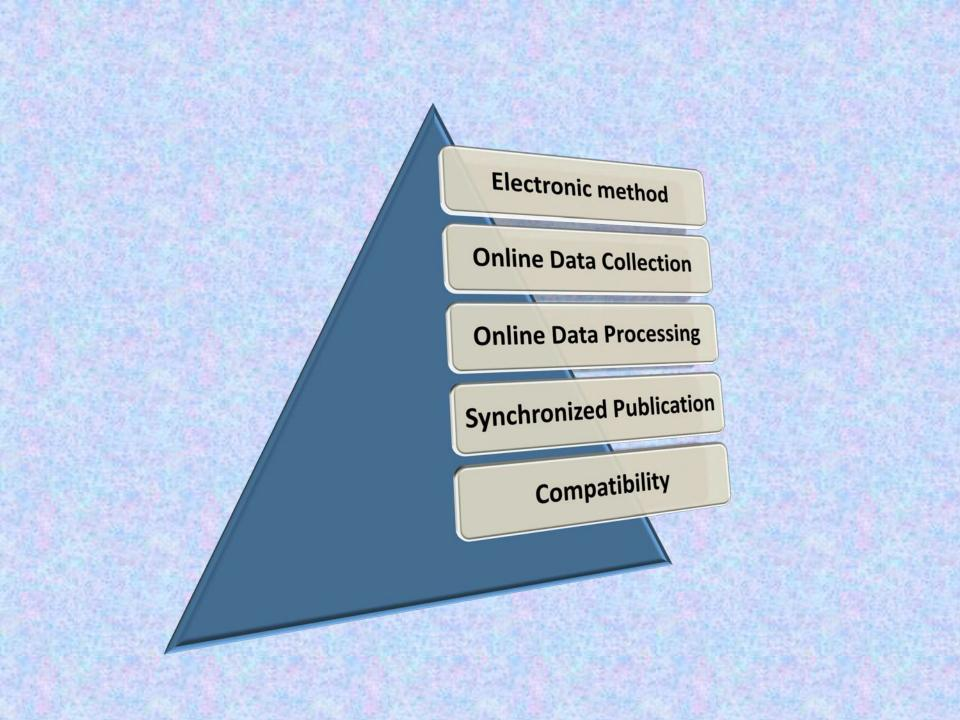
Procedures

Old method:

Checking the received data

Snail mail for sending and receiving the data tables.

Revision of information



Electronic Process

Data Input

Table editing

Information Table

Accessibility

