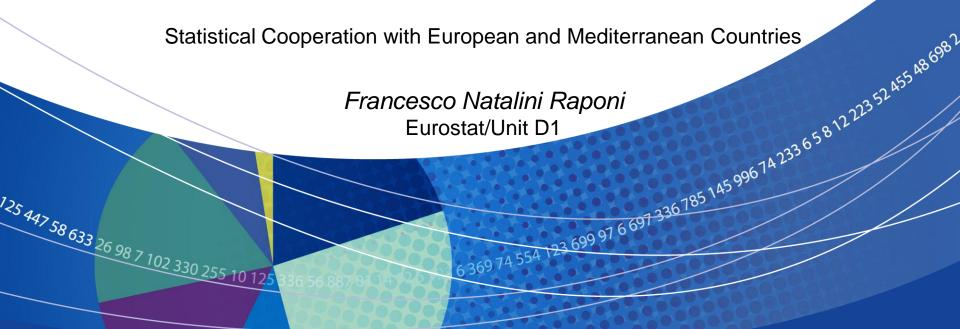
Trade in Goods Statistics

Data Transmission and Dissemination

Medstat III, Directors Committee meeting, 13 April 2011





Objective

"The ENP will contribute to develop further regional integration, building on the achievements of the Euro-Mediterranean partnership, **notably in the area of trade**." (ENP, Strategy Paper, 2004)



Questions to be answered

- What has been achieved? (MEDSTAT II)
- What do we want achieve? (MEDSTAT III)
- Why COMEXT should be used for trade in goods data?

COMEXT is the Eurostat reference database and dissemination tool for trade in goods data



Main Facts about Trade in Goods Statistics under MEDSTAT II

■ A protocol for data exchange was defined at the beginning of MEDSTAT II

8 MPC provided monthly trade in goods data (Year coverage : 2000-2007)



Main Facts about Trade in Goods Statistics under MEDSTAT II - continued

- The objective of a sustainable monthly transmission was partially achieved
 - Data transmitted not in line with Eurostat requirements (Doc. COOP 400)
- Eurostat supplied EU Data by sending monthly DVD copies to MPC
- Trade Data transmission stopped with MEDSTAT II



Is the Glass Half Empty or Half Full Now?

- MPCs demonstrated their ability to produce detailed trade statistics
- The environment for a more transparent and user friendly data dissemination is defined – COMEXT
- The steps to achieve sustainable monthly data transmission are not so big

With MEDSTAT III the glass can be filled



Main Objectives for Trade in Goods Statistics under MEDSTAT III

Re-launch the data transmission

- Respecting some technical pre requisite
- Ensure good relationship and co-operation with the data producer

Ensure a better dissemination and use of such data

- Use of COMEXT
- Give public access to the data



Main Objectives for Trade in Goods Statistics under MEDSTAT III - continued

By end of June 2011	■ Fulfil prerequisites
	■Transmission of 2008, 2009 and 2010 data
By End 2011	■Start regular transmission of 2011 data ("regular" = when available, e.g. monthly)
2012	■Transmission of all revisions



Eurostat COMEXT Reference Database at a Glance

The **COMEXT database** is the storage and dissemination tool for external trade statistics in the EU

CONTENT

- imports, exports and trade balance
- normal trade plus inward/outward processing procedures
- 15 000 product lines, classified into 99 chapters
- in value (Euro and EU national currencies) and in quantity (tonnes and/or supplementary units)
- 250 partner countries and 50 partner economic zones

■ STRUCTURE

- Macro-domains (EU; Co-operation Countries; International Organization)
- Domains (Mediterranean; Balkans)
- Nested Domain (By product classification; Import By tarif preference..)

■ TOOLS

- Customized Extraction
- Calculation Tools
- Mirror Exercise



Eurostat COMEXT Reference Database - Access

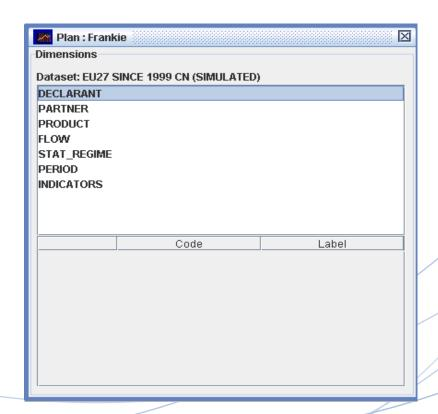
- Two type of access:
 - Restricted/COMEXT DB: The full database, accessible to the staff of the European Commission, European Institutions, National and Regional authorities and selected external users.
 - Public/Easy COMEXT is accessible via web to all users. It contains only a part of the information available in Comext DB.

http://epp.eurostat.ec.europa.eu/newxtweb/



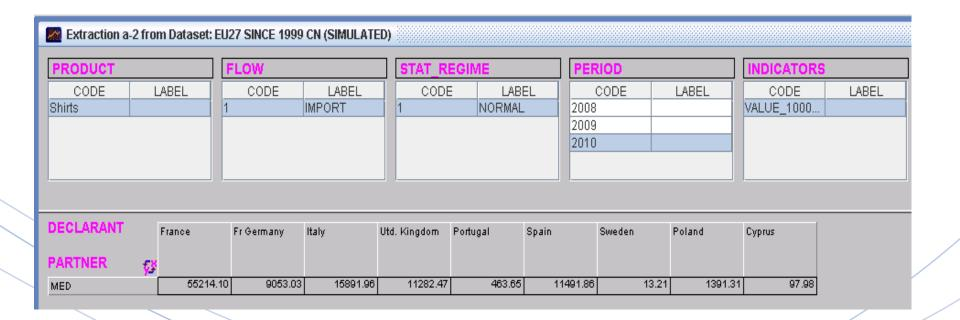
Eurostat COMEXT Reference Database – An Example

- COMEXT allows to customize and save our extraction plan
- 2. Definition of the extraction plan (View)
- 3. The value of Shirts
 Imported from MED
 Countries into 9 Member
 States





Eurostat COMEXT Reference Database – An Example





Eurostat COMEXT Reference Database - Content

	RY-0 from Dataset						1000
PRODUCT	STAT_	REGIME		INDICATORS			
CODE Shirts	LABEL	1		LABEL RMAL	CODE VALUE_100	0	
	DECLARAN	NT	France		Italy		
	PERIOD		2009	2010	2009	2010	1
PARTNER	FLOW	53					\downarrow
France	IMPORT					802.89 47450.1	_
	EXPORT					351.58 43042.4	2
Italy	IMPORT		3549		32.28		\Box
	EXPORT		5983	2.33 504	45.64		



Thanks for your attention!

For info please contact:

francesco.natalini-raponi@ec.europa.eu

