

T.C. ÇALIŞMA VE SOSYAL GÜVENLİK BAKANLIĞI İŞ SAĞLIĞI VE GÜVENLİĞİ GENEL MÜDÜRLÜĞÜ

RISK ASSESMENT AND PERSONAL PROTECTIVE EQUIPMENTS

Ahmet ERSOY

Occupational Health and Safety Expert

Ankara

Personal Protection and PPE

- OHS aims to protect the health, safety and welfare of people at work.
- PPE is a factor of risk assesment
- PPE is the last level

SGB



- Phisysical; Noise, vibration, low or high pressure, low or high temperature
- Chemical; MSDS
- Biological
- Mechanical
- Electrical
- Psychological



Risk Assesment

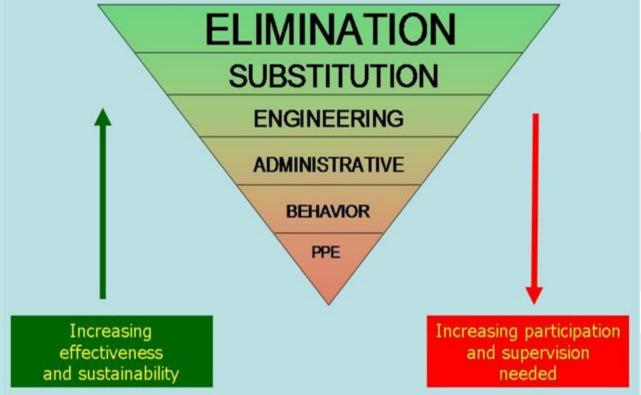
• Risk = Impact of Risk event x Probability of Occurrence





Hierarchy of Control

Apply the highest level of control commensurate with the risk level– lower value controls may be used in the interim until long-term controls are implemented.





Responsibilities of workers

- Employers must protect employees from hazards such as falling objects, harmful substances, and noise exposures that can cause injury,
- Employers must:

CSGB

- Use all feasible engineering and work practice controls to eliminate and reduce hazards
- Use personal protective equipment (PPE) if the controls don't eliminate the hazards.
- PPE is the <u>last</u> level of control!



• People used kinds of PPE during history.

For example:

ÇSGB

Knights-armor Cowboys – leather leggings





PPE is defined as any device or appliance designed to be worn or held by an individual for protection against one or more health and safety hazards;



If . . .

 The work environment can be physically changed to prevent employee exposure to the potential hazard,

Then . . .

• The hazard can be eliminated with an engineering control.



Examples . . .

- Initial design specifications
- Substitute less harmful material
- Change process
- Enclose process
- Isolate process

Responsibilities

Employer

SGB

- Assess workplace for hazards
- Provide PPE
- Determine when to use
- Provide PPE training for employees and instruction in proper use

□ Employee

- Use PPE in accordance with training received and other instructions
- Inspect daily and maintain in a clean and reliable condition



- Includes procedures for selecting, providing and using PPE
- First -- assess the workplace to determine if hazards are present, or are likely to be present, which necessitate the use of PPE
- After selecting PPE, provide training to employees who are required to use it
- Discipline



- Why it is necessary
- How it will protect them
- What are its limitations
- When and how to wear
- How to identify signs of wear
- How to clean and disinfect
- What is its useful life & how is it disposed



DIRECTIVE 89/686/EEC

• DIRECTIVE 89/686/EEC IS A "NEW APPROACH" DIRECTIVE

• THE DIRECTIVE DEFINES "BASIC REQUIREMENTS"



PURPOSE OF THE PPE REGULATION

Regulating the procedures and principles in relation to the production, importation, placing on the market, putting into service and control of ppes used for the protection of human health and safety as well as in relation to the users' and third persons' safety of life and property against hazards.



- Hearing
- Sight
- Foot
- Respiratory
- Head
- Hand
- Body



HEAD PROTECTION





HEAD PROTECTION

<u>Head protection</u> is required whenever there in a danger of being hit in the head from flying or propelled objects or falling objects or materials.

Bumping head against objects, such as pipes or beams.

Contact with exposed electrical wiring or components.



HEAD PROTECTION

- How it protect you?

- It shows endurance against hits,
- It averts shock hits,



- It shows nonconductive (insulating) property against electrical shocks,
- It shows protective property against chemicals for head and shoulders.







EYE


PROTECTION



Eye Protection - Why It's Needed



 Historically, we have between 300 – 500 eye injuries a year.




Screens



Safety Glasses

Types of Eye Protection



Bugz-Eye Goggles



CSGB TC CALEMANE STORM, GLARMANE BANNING





Respiratory Protection

≻ Dust

≻Fog

≻Fume





HEARING PROTECTION



Effects of Noise Exposure

Hearing Loss From Noise Exposure

Hearing loss from noise exposure is usually not noticed because it is so gradual.

Usually a person loses the ability to hear higher pitches first.

Often the first noticeable effect is difficulty in hearing speech.



Effects of Noise Exposure

 The damage from exposure to noise occurs in the inner ear.

SGB

 There are tiny hair cells in this part of the ear that are flattened out when exposed to noise.



Damage occurs in this part of the ear



- If the exposure is short, the hair cells raise back up. If the exposure is long or extremely loud, the hair cells don't recover and hearing ability is reduced.
- When all the hair cells are damaged, complete deafness occurs.
- "People who say they are "used to the noise" often have already lost some of their hearing."

Types of Hearing Protection



SGB

earmuffs



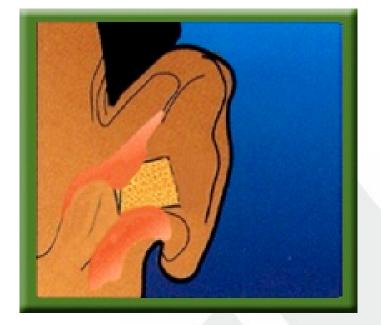
- The WISHA noise regulations require that we have at least 2 types of hearing protection to choose from.
- There are three types of hearing protection ear muffs, earplugs and ear caps.
- Ear muffs and earplugs provide about equal protection, ear caps somewhat less.



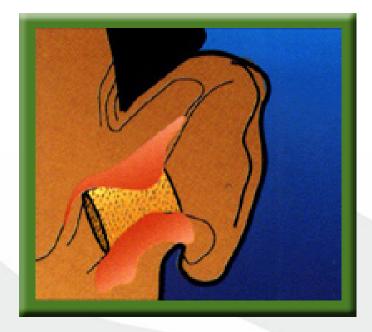
ear caps



mserting Foam Earplugs



Earplug incorrectly inserted



Earplug correctly inserted



Allowable Exposure Times to Noise

The table below shows noise levels and how long a person can be exposed without hearing protection before there is damage to the ear.

<u>Noise Level</u>
85 decibels
90 decibels
100 decibels
105 decibels
110 decibels
115 decibels

Allowable Exposure Time

8 hours 4 hours 1 hour 30 minutes 15 minutes 0 minutes



Foot Protection





When any of these are present:

- Heavy objects such as barrels or tools that might roll onto or fall on employees' feet
- Sharp objects such as nails or spikes that might pierce ordinary shoes
- Molten metal that might splash on feet
- Hot or wet surfaces
- Slippery surfaces




• Why it is necessary

CSGB

- How it will protect them
- What are its limitations
- When and how to wear
- How to identify signs of wear
- How to clean and disinfect
- What is its useful life & how is it disposed



Body Protection



Major Causes of Body Injuries

- Intense heat
- Splashes of hot metals and other hot liquids
- Impacts from tools, machinery, and materials
- Cuts

CSGB

- Hazardous chemicals
- Radiation

Body Protection

Criteria for Selection

- Provide protective clothing for parts of the body exposed to possible injury
- Types of body protection:
 - Vests

CSGB

- Aprons
- Jackets
- Coveralls
- Full body suits




HAND PROTECTION



ÇSGB

T.C. CALEMA VE SOSTAL GUVENEK BAKANEGI







HAND PROTECTION

• Milled Nitrile

SGB

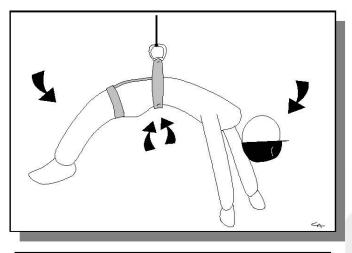
- Use where sense of touch is a must
- Stand up to mechanical abuse

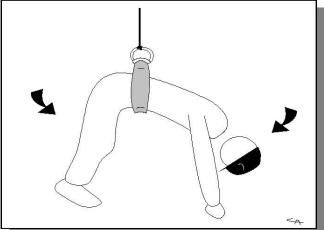
Natural Rubber

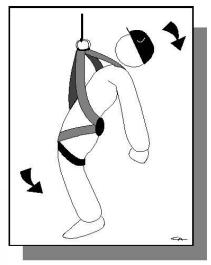
- Good pliability over large temperature range
- Long term resistance to chemicals & acids

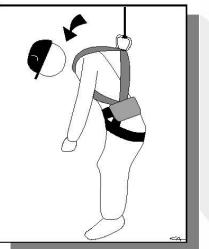
- Vinyl Coated
 - Chemical & abrasion resistant
 - Use for handling oils, acids, caustics, most solvents


Fall from height











12.03.2013















